

Journal of Pharmaceutical Research International

32(20): 28-32, 2020; Article no.JPRI.59851 ISSN: 2456-9119 (Past name: British Journal of Pharmaceutical Research, Past ISSN: 2231-2919, NLM ID: 101631759)

# Cytotoxicity and Antimicrobial Activity of Chromium Picolinate Mediated Zinc Oxide Nanoparticle

M. Kavya Shree<sup>1</sup>, Lakshminarayanan Arivarasu<sup>2\*</sup> and S. Rajeshkumar<sup>2</sup>

<sup>1</sup>Saveetha Dental College and Hospitals, Saveetha Institute of Medical and Technical Science, Saveetha University, Chennai, Tamil Nadu, India.
<sup>2</sup>Department of Pharmacology, Saveetha Dental College and Hospitals, Saveetha Institute of Medical and Technical Science, Saveetha University, Chennai-77, Tamil Nadu, India.

### Authors' contributions

This work was carried out in collaboration among all authors. Idea and study was conceptualized by authors LA and SR collection of the literature and drafting the manuscript was by authors MKS and LA. All authors read and approved the final manuscript.

#### Article Information

DOI: 10.9734/JPRI/2020/v32i2030726 <u>Editor(s):</u> (1) Dr. Mohamed Fawzy Ramadan Hassanien, Zagazig University, Egypt. <u>Reviewers:</u> (1) Kamal K. Taha, University of Bahri, Sudan. (2) Hazim Yahya Algubury, University of Babylon, Iraq. (3) Rosnita Muhammad, Universiti Teknologi Malaysia, Malaysia. Complete Peer review History: <u>http://www.sdiarticle4.com/review-history/59851</u>

**Original Research Article** 

Received 29 May 2020 Accepted 04 August 2020 Published 26 August 2020

## ABSTRACT

Aim: To study the chromium picolinate mediated with zinc oxide nanoparticle and its cytotoxicity and antimicrobial activity

**Introduction:** Chromium can alleviate glucose intolerance and insulin resistance and it is involved in the metabolism of glucose, lipid, protein, and nucleic acid .Chromium picolinate [CrPic], also named as picolinic acid chromium and several studies have proved that CrPic, as the source of Chromium, can alleviate the high level of blood glucose, blood lipid, insulin, and cholesterol in the patients with metabolic syndrome and zinc oxide [ZnO] has also gained momentum due to their unique properties in the process of nanotechnology. Chromium picolinate works together with insulin that produced by the pancreas to metabolize carbohydrates. It's made by combining chromium with picolinic acid. The acid helps the body absorb chromium. Randomized controlled trials have failed to demonstrate a link between chromium supplementation and the prevention or treatment of type 2 diabetes or impaired glucose tolerance. Chromium supplementation of young men and women does not promote muscle accretion, fat loss, or gains in strength. Physically active individuals with concerns about meeting guidelines for nutrient intake should be counseled to select and consume foods with high nutrient densities rather than to rely on nutritional supplements. **Materials and Methods:** Chromium picolinate mediated with ZnO nanoparticles were evaluated for its antibacterial activity and cytotoxicity potential using brine shrimp lethality assay.

**Results:** Chromium picolinate mediated zinc oxide nanoparticles show good results in antimicrobial activity as well as in cytotoxicity.

**Conclusion:** Chromium picolinate mediated Zn nanoparticles is an efficient antibacterial and a potential cytotoxicity agent.

Keywords: Chromium picolinate; cytotoxicity; anti-oxidant; brine shrimp; anti-microbial

#### **1. INTRODUCTION**

Chromium is a mineral that exists in several safe forms and is found naturally in many foods [1]. Chromium is known to enhance the action of insulin ,a hormone critical to the metabolism and storage of carbohydrate, fat, and protein in the body. Although some researchers question whether this mineral is truly essential, it does serve several important functions in the body [2]. For example, it is part of a molecule called chromodulin, which helps the hormone insulin perform its actions in the body [3].chromium picolinate have several kinetic mechanisms for its utilization by the cells that require reduction of chromium center, a process that can lead potentially to a antioxidant effect [4]. Chromium, as an essential element, is directly related to the activity of glucose tolerance factorb [5]. Cr can alleviate glucose intolerance and insulin resistance and it is involved in the metabolism of glucose, lipid, protein, and nucleic acid [6]. However, as supplementary drug, Cr could not be effectively used due to the poor absorption rate [dietary chromium: 0.4-2%; chromium chloride: 0.5-2% [7]. Chromium picolinate, also named as picolinic acid chromium, is a convenient form of chromium that is used more efficiently than some other forms of chromium [8]. The absorption rate of it is about 0.7-5.2%. Several studies have proved that CrPic, as the source of Cr, can alleviate the high level of blood glucose, blood lipid, insulin, and cholesterol in the patients with metabolic syndrome .Chromium picolinate is the mineral chromium attached to three molecules of picolinic acid [9]. Chromium is probably the only nutritional mineral that has a several hundredfold difference between the acceptable daily intake level and the calculated reference dose [10].

Zinc oxide has gained momentum due to their unique properties for biomedical applications [11,12]. It has been used considerably for its important applications in different areas viz. catalysts [13], sensors [14], optoelectron, highly functional, and effective photoelectron devices [15]. ZnO nanostructures have a great advantage apply in medical and pharmaceutical to applications due to their large surface area and high catalytic activity zinc oxide nanoparticles [ZnO-NPs] has received significant interest worldwide particularly by the implementation of nanotechnology to synthesis particles in the nanometer region [16]. Many microorganisms exist in the range from hundreds of nanometers to tens of micrometers. Zinc oxide thin films and nanoparticles have applications in luminescent devices, photocatalysis, photoelectrochemistry and nonlinear optical devices [17,18,19]. In the present study we have used chromium picolinate mediated Zinc oxide nanoparticles to evaluate its cvtotoxic and antimicrobial potential.

Some of the previous study has been carried out on the chromium picolinate, chromium (Cr) supplementation has been studied as a coadjuvant diabetes therapy, due to its role in glucose/insulin metabolism [20]. Chromium may enhance insulin sensitivity by activating intracellular signaling pathways involved in glucose transporter 4 (GLUT4) translocation, consequently increasing glucose and amino acids transport [21,22].

In the present study we have used chromium picolinate mediated Zinc oxide nanoparticles to evaluate its cytotoxic and antimicrobial potential.

#### 2. MATERIALS AND METHODS

#### 2.1 Chromium Picolinate Preparation

100 mg of Chromium picolinate is mixed and dissolved with 10 mltween-20, further 3 mM of Zinc oxide was mixed along with prepared

chromium picolinate and then it was kept in theorbital shaker for 24- 72 hrs until the color change was observed, which is the indication of nanoparticle synthesized.

#### 2.2 Evaluation of Antibacterial Activity

The agar well diffusion method was used to determine the antibacterial activity of Zinc oxide.Lactobacillus, streptococcus mutans and candida albicans.The fresh bacterial suspension was dispersed on the surface of Muller Hinton agar plates and the fresh fungal suspension was dispersed on the surface of Rose Bengal agar plates, Different concentration of nanoparticles [50, 100 &  $150\mu$ L] was incorporated into the wells and the plates were incubated at  $37^{\circ}$ C for 24 h. The antibiotics were used as positive control. Zone of inhibition was recorded in each plate.

### 2.3 Evaluation of Cytotoxicity Activity

Brine shrimp eggs were obtained from the new aqua laboratory .Filtered ,artificial seawater was prepared, the shrimp eggs were added into the chamber while the lamp above the other side to attract the hatched shrimp ,two days were allowed for shrimp to mature ,after two days the shrimp is ready for the assay ,then it is placed in the well with each contain 10 brine shrimps accordingly the nanoparticle is added 5,10,15,20 micrometer and it was left for 24 hrs to assess the LD50 of the shrimps against the compound.

#### **3. RESULTS AND DISCUSSION**

#### **3.1 Antimicrobial Activity**

The test for antimicrobial activity was carried out using the Agar well diffusion method. Three agar plates for identifying the inhibitory effect over Lactobacillus, S. mutans and C. albicans respectively, were used. Each plate had four wells each with different nanoparticle concentrations being 50 µL, 100 µL and 100 µL and 150  $\mu$ L, while the fourth was a standard. Against Lactobacillus, the diameter of the zone of inhibition of the nanoparticles at 50 µL, 100 µL and 150 µL is observed to be 15 mm, 120 mm and 22 mm respectively. With S. mutans, the diameter of zone of inhibition of the nanoparticles at 50 µL, 100 µL and 150 µL was obtained as 09 mm, 13 mm and 25 mm respectively. Against C. albicans, the diameter of the zone of inhibition at 50  $\mu$ L, 100  $\mu$ L and 150  $\mu$ L was observed as 09 mm, 13 mm and 23 mm respectively. Thus, maximum activity for all the three was observed at 150 µL when compared with standard.

### **3.2 Cytotoxicity Activity**

The test for cytotoxic properties was assessed using brine shrimps. Ten nauplii were placed in each of six wells with one standard and the remaining with nanoparticle concentrations 5  $\mu$ L, 10  $\mu$ L, 15  $\mu$ L, 20  $\mu$ L and 25  $\mu$ L. LD50 concentration was obtained to be 25  $\mu$ L, with half the population of nauplii in the respective well surviving, post incubation.

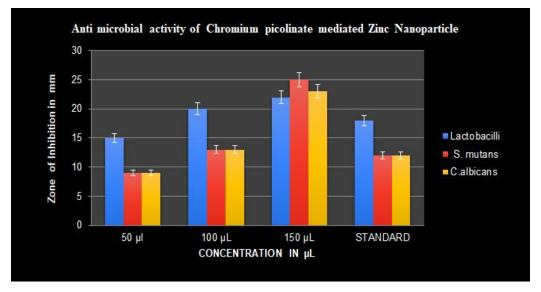
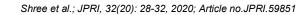


Fig. 1. Graph showing antimicrobial activity of Cr Pic-Zn NP against oral pathogen



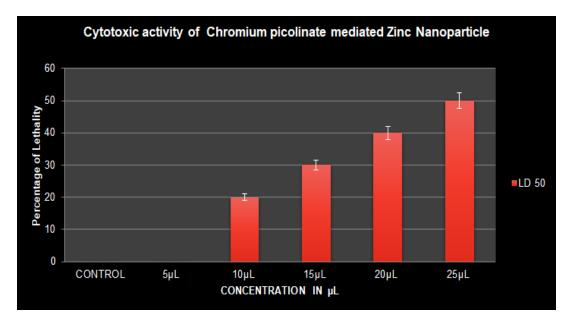


Fig. 2. Graph showing cytotoxicity activity of Cr Pic-Zn NP in brine shrimp lethality assay

#### 4. CONCLUSION

In the present study, it is evident that the chromium picolinate mediated ZnO nanoparticles is an efficient antibacterial and a potential cytotoxicity agent, Since Chromium picolinate has been reported to have a potential ability to cytotoxic in previous studies, with a possible mechanism to have the capability to remove nascent ROS from the cell membrane which leads to destruction of cells and in this study it has established to have an potential antimicrobial and brine shrimp lethality at higher doses. Hence it can be used for further research and has an application in other biomedical applications.

### CONSENT

It is not applicable.

#### ETHICAL APPROVAL

It is not applicable.

#### **COMPETING INTERESTS**

Authors have declared that no competing interests exist.

### REFERENCES

 Mertz W. Chromium occurrence and function in biological systems. Physiol Rev. 1969;49:163–239.

- Vincent JB, Stallings D. Introduction: A history of chromium studies (1955–1995). The Nutritional Biochemistry of Chromium (III). 2007;1–40.
- Schwarz K, Mertz W. Chromium (III) and the glucose tolerance factor. Archives of Biochemistry and Biophysics. 1959;85: 292–295.
- Anderson RA, Bryden NA, Polansky MM. Dietary chromium intake. Freely chosen diets, institutional diet, and individual foods. Biol Trace Elem Res 1992;32:117– 121.
- Kozlovsky AS, Moser PB, Reiser S, et al. Effects of diets high in simple sugars on urinary chromium losses. Metabolism 1986;35:515–518.
- Sumrall KH, Heather Sumrall K, Vincent JB. Is glucose tolerance factor an artifact produced by acid hydrolysis of low-molecular-weight chromium-binding substance? Polyhedron. 1997;16:4171– 4177.
- Sreejayan N, Dong F, Kandadi MR, et al. Chromium alleviates glucose intolerance, insulin resistance, and hepatic ER stress in obese mice. Obesity. 2008;16:1331–1337.
- 8. Toghyani M, Toghyani M, Shivazad M, et al. Chromium supplementation can alleviate the negative effects of heat stress on growth performance, carcass traits, and meat lipid oxidation of broiler chicks without any adverse impacts on blood

constituents. Biol Trace Elem Res. 2012; 146:171–180.

- 9. Anderson RA. Chromium and parenteral nutrition. Nutrition. 1995;11:83–86.
- 10. Rodrigo GJ, Plaza V. Efficacy and safety of a fixed-dose combination of indacaterol and glycopyrronium for the treatment of COPD. Chest. 2014;146:309–317.
- 11. Lukaski HC. Chromium as a supplement. Annual Review of Nutrition. 1999;19:279– 302.
- 12. Anderson RA, Cheng N, Bryden NA, et al. Elevated intakes of supplemental chromium improve glucose and insulin variables in individuals with type 2 diabetes. Diabetes. 1997;46:1786–1791.
- 13. Yuan L, Wang Y, Wang J, et al. Additive effect of zinc oxide nanoparticles and isoorientin on apoptosis in human hepatoma cell line. Toxicology Letters. 2014;225:294–304.
- 14. Koch U, Fojtik A, Weller H, et al. Photochemistry of semiconductor colloids. Preparation of extremely small ZnO particles, fluorescence phenomena and size quantization effects. Chemical Physics Letters. 1985;122:507–510.
- 15. Boleman SL, Boleman SJ, Bidner TD, et al. Effect of chromium picolinate on growth, body composition, and tissue accretion in pigs. Journal of Animal Science. 1995;73: 2033–2042.

- Sahin K, Onderci M, Sahin N, et al. Effects of Dietary chromium picolinate and ascorbic acid supplementation on egg production, egg quality and some serum metabolites of laying hens reared under a low ambient temperature (6°C). Archiv für Tierernaehrung. 2002;56:41–49.
- 17. zha I, zeng j, sun s, et al. chromium(iii) nanoparticles affect hormone and immune responses in heat-stressed rats. Biol Trace Elem Res. 2009;129:157–169.
- Psomas G, Dendrinou-Samara C, Philippakopoulos P, et al. Cull-herbicide complexes: structure and bioactivity. Inorganica Chim Acta. 1998;272:24–32.
- Houssain MS, Easmin MS, Islam MS, et al. New coordination complexes of chromium as cytotoxic and antimicrobial agents of Biological Sciences.
- 20. Wang ZQ, Cefalu WT. Current concepts about chromium supplementation in type 2 diabetes and insulin resistance. Current Diabetes Reports. 2010;10:145–151.
- Lewicki S, Zdanowski R, Krzyżowska M, et al. The role of chromium III in the organism and its possible use in diabetes and obesity treatment. Annals of Agricultural and Environmental Medicine. 2014;21: 331–335.
- 22. Vincent JB. Chromium: celebrating 50 years as an essential element? Dalton Transactions. 2010;39:3787.

© 2020 Shree et al.; This is an Open Access article distributed under the terms of the Creative Commons Attribution License (http://creativecommons.org/licenses/by/4.0), which permits unrestricted use, distribution, and reproduction in any medium, provided the original work is properly cited.

Peer-review history: The peer review history for this paper can be accessed here: http://www.sdiarticle4.com/review-history/59851